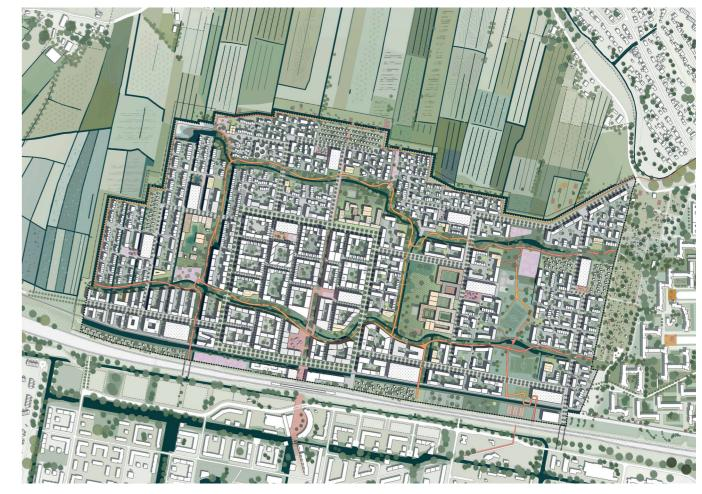
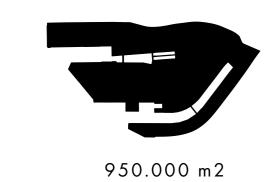
## CLASSIFICATION of MASTERPLANS and CASE STUDIES

Office		COBE	AS + P	OMA	Dominique Perrault	Albert Wimmer	MADMA	ASTOC	Manda Works	Renzo Piano BW	Sasaki	MVRDV	Karres en Brands
Location		Bremerhaven, Germany	Abuja, Nigeria	United Arap Emirates	Schenzen, China	Augsburg, Germany	Moscow, Russia	Incheon, Seoul	Malmö, Sweden	Milan, Italy	Minsk, Belarus	Moscow, Russia	Oberbillwerder, Germany
Year		2019	2014	2006	2020	2021	2014	2018	2021	2005	2013	2014	2018
Master Plans													
		Bremerhaven Werfquartier	Centenary City	City in the Desert	Green Handan Manifesto	Haunstetten	IFC Moscow	Incheon Harbour	Jägersro	Ex-Falck Area	Minsk Forest City	Serp & Molot Factory	The Connected City
Environmental Elements	Use of Water Element	sea as a contour and divider	path and divider	pool	path	lake, path	sea as a divider	sea as a contour and divider	lake	lake, path	lake	-	loop and paths as a divider
	Use of Green	central area	path, area	park	homogenious, city park	homogenious, city park	as a boundary	city park, water front area	homogenious, city park	large area	parks, city parks, homogenious	paths, homogenious	loop and paths, homogenious
Urban Morphology	Compactness	-	-	+	-	=	-	-	+	-	+	+	-
	Streets	linear	gridal	gridal	gridal	grids in different orientations	gridal	gridal	organic	linear	grids in different orientations	linear in different orientations	linear
	Urban Blocks	rectangular derivatives, "L" shapes	rectangular derivatives	rectangular derivatives, different shapes	rectangular derivatives, squares, different shapes	mainly "L" shape derivatives	rectangular derivatives	"L" shape derivatives, different shapes	open blocks, irregular "L" shapes conjugations	"U" shapes derivatives, singular squares	rectangular derivatives, trapezoids	rectangular derivatives	rectangular derivatives, different shapes
Connections and Boundaries	Connection with Existing Seettlement	+	-	-	+	+	+	+	+	+	+	+	+
	Rural Connection	-	+	-	-	+	+	-	-	-	-	-	+
	Heritage Remainings	shipyard	-	-	industrial	-	-	shipyard	-	steel factory	airport	steel factory	-
	Defined Boundaries	+	-	+	+	-	-	+	+	-	+	+	-
	Growth Potential	-	+	+	-	+	+	-	-	+	-	-	+








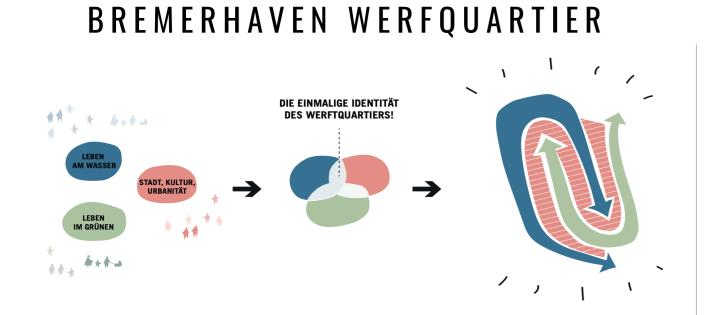


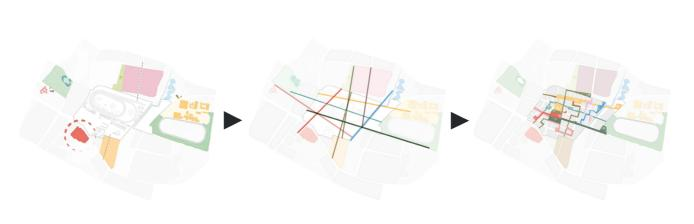
460.000 m2

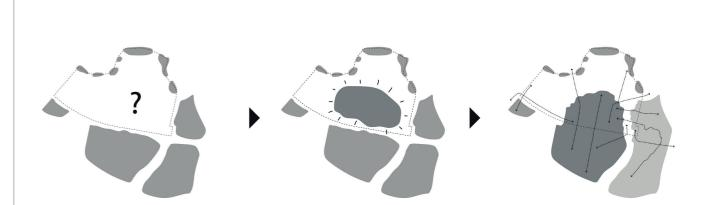


JAGERSRO

THE CONNECTED CITY







6 zones, 3 zone types

